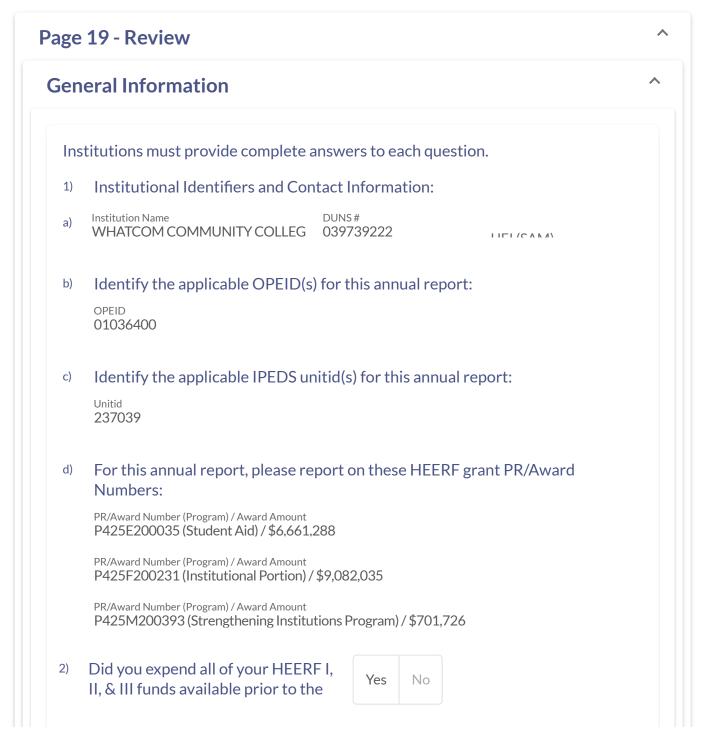
U.S. DEPARTMENT OF EDUCATION Education Stabilization Fund

ESF / ESF Reporting / HEER - 039739222 - Year Two - Page 19 - Review

HEER Recipient Reporting Data Collection -Year Two

Submitted: ascherer@whatcom.edu - 3/24/2023, 1:52:10 PM



end of the reporting period, making this your final annual report?

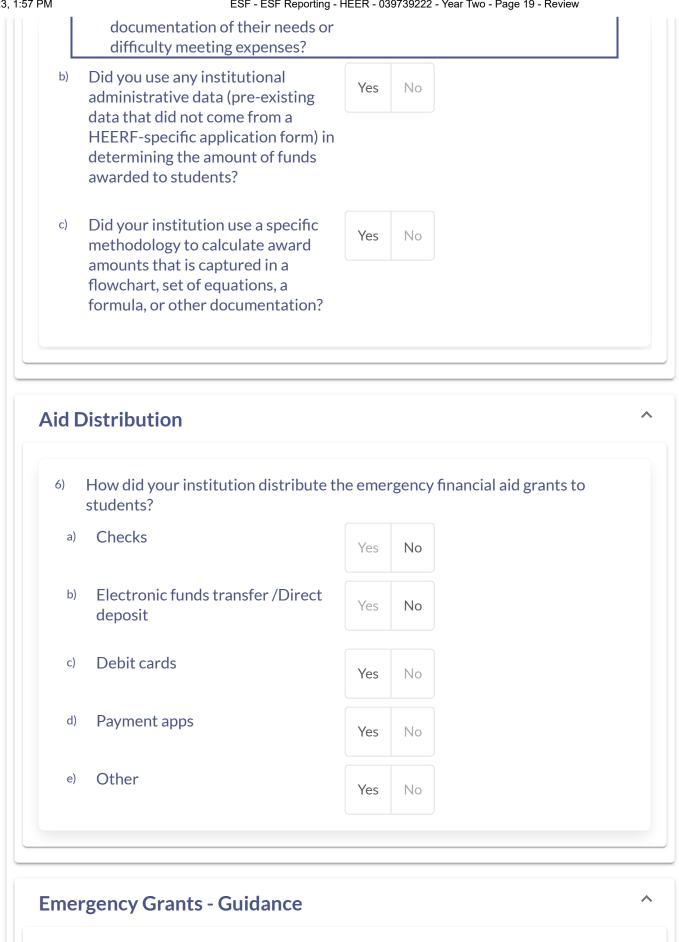
a)	HEERF quarterly reporting webpage URL:	
	Quarterly Reporting URL https://www.whatcom.edu/about-the-college/policies-procedures/public-disclosure	
b)	Student Portion Reporting: Provide all active website URLs posted by your campus, or by the institution on behalf of your campus(es), as required by the public posting requirement from the May 13, 2021 notice in the Federa Register for the student portion including any active URLs that provide archived information. Student Portion URL https://www.whatcom.edu/about-the-college/policies-procedures/public-disclosure	
	See https://www.federalregister.gov/d/2021-10196.	
c)	Institutional Portion, (a)(1), (a)(2), and (a)(3) reporting: Provide all active website URLs posted by your campus, or by the institution on behalf of your campus(es), as required by the Quarterly Public Reporting Form for (HEERF I, II, III) (a)(1), (a)(2), and (a)(3) Institutional Portion including any active URLs that provide archived information.	
	' Institutional Portion URL https://www.whatcom.edu/about-the-college/policies-procedures/public-disclosure	
	Institutional Portion URL	
	Institutional Portion URL https://www.whatcom.edu/about-the-college/policies-procedures/public-disclosure	
łow	Institutional Portion URL https://www.whatcom.edu/about-the-college/policies-procedures/public-disclosure	
łow	Institutional Portion URL https://www.whatcom.edu/about-the-college/policies-procedures/public-disclosure See https://www2.ed.gov/about/offices/list/ope/heerfreporting.html.	
	Institutional Portion URL https://www.whatcom.edu/about-the-college/policies-procedures/public-disclosure See https://www2.ed.gov/about/offices/list/ope/heerfreporting.html.	

b) HEERF enabled my institution to keep student net prices similar to prepandemic levels Strongly disagree Disagree Neutral Agree Strongly agree N/A Unable to Determine Net price refers to costs covered by students and their families and is calculated by adding tuition, fees, books, supplies, and living costs and subtracting grant and/or scholarship aid (e.g., Pell grants, school-based grants, merit scholarships) HEERF enabled my institution to keep students enrolled by providing c) them with electronic devices and Internet access N/A Strongly disagree Disagree Neutral Agree Strongly agree Unable to Determine HEERF enabled my institution to keep students enrolled who were at risk d) of dropping out due to pandemic-related factors by providing direct financial support to students Disagree Strongly disagree Neutral Strongly agree N/A Unable to Determine Agree HEERF enabled my institution to keep faculty, staff, employees, and e) contractors at full salary levels who were at risk of unemployment due to pandemic-related factors Strongly disagree Disagree Neutral Agree Strongly agree N/A Unable to Determine HEERF enabled my institution to purchase COVID tests, health screening, f) and the healthcare needed to help students and faculty Unable to Determine Strongly disagree Neutral Strongly agree N/A Disagree Agree

Aid Determination

~

5) How did your institution determine financial aid grants to students and h Please indicate if any of the followin the reporting period	now muc	h eacl	n student would receive?
a) Did you ask students to apply for funds?	Yes	No	
i) Did you use that application to determine the amount of a student's emergency financial aid	Yes	No	
grant? 1) What needs did you prioritize to student's award?	determ	ine th	e amount of the
a) Food	Yes	No	
^{b)} Housing	Yes	No	
c) Course materials (non- technology)	Yes	No	
d) Technology	Yes	No	
e) Health care	Yes	No	
f) Child care	Yes	No	
g) Transportation	Yes	No	
^{h)} Lost income (e.g., Loss of Employment/Reduced Income)	Yes	No	
i) Other	Yes	No	
 Did your application require students to submit supporting 	Yes	No	



7) Did your institution provide any instructions, directions, or guidance to students (e.g., FAQs) about the emergency financial aid grants upon disbursement?

Upload PDF/MS Word document instructions, directions, or guidance. Include screenshots of relevant websites

The grantee has uploaded 2 file(s) in response to this question.

File Name	Size	Last Modified
emergerncyfunds_adac_5.4.22.docx	23.2 KB	5/4/2022, 1:53:13 PM
notification of emergency funding award.docx	13.3 KB	5/4/2022, 1:53:13 PM

Emergency Grants - Counts, Student, and Institution Funds

8) What percentage of students received emergency grants and how much did students receive in emergency grants by fund type and student type? Note: Institutions must provide complete answers to each question.

a) Complete the following table:

When IPEDS definitions apply (categories labeled with "(IPEDS categories)" in the form), use the same category for each student that is used to report to IPEDS. For the second and third annual HEERF reports (reporting on calendar years 2021 and 2022 in early 2022 and early 2023 respectively), if a student is not reported to IPEDS, for example because they are not enrolled for credit in courses that could lead to an award, then report that student under "Students not categorized in IPEDS." In the fourth, and fifth annual HEERF reports "Students not categorized in IPEDS" will no longer be an option in the form and institutions will need to track all of their students (regardless of if they would be included in IPEDS enrollment counts) and categorize them using the IPEDS classification methodology

Emergency Financial Aid Grants Awarded to Students: Report only disbursements related to Emergency Financial Aid Grants including using those grants to satisfy outstanding accounts. Any disbursements unrelated to Emergency Financial Aid Grants should not be included in the reported expenditures

Number of Students How many students were enrolled? (unduplicated count for the reporting period) Number of Undergraduate₆ full-time₇ Pell grant recipients₈

1,354

Number of Undergraduate₆ full-time₇ Non-Pell grant recipients₉

2,817

Number of Undergraduate₆ part-time Pell grant recipients

854

Number of Undergraduate₆ part-time Non-Pell grant recipients

2,958

Number of Graduate full-time recipients

0

Number of Graduate part-time recipients

0

Total number of Students

7,983

Number of HEERF Student Recipients – Emergency Grants to Students (unduplicated) How many students received HEERF emergency financial aid grants? (unduplicated across all HEERF sections)

Number of Undergraduate₆ full-time₇ Pell grant recipients₈

746

Number of Undergraduate₆ full-time₇ Non-Pell grant recipients₉

482

Number of Undergraduate₆ part-time Pell grant recipients

282

ESF - ESF Reporting - HEER - 039739222 - Year Two - Page 19 - Review Number of Undergraduate₆ part-time Non-Pell grant recipients 345 Number of Graduate full-time recipients 0 Number of Graduate part-time recipients 0

Total number of Students

1,855

HEERF (a)(1) Student Aid Portion Amount Disbursed What was the amount disbursed directly to students as Emergency Financial Aid Grants?

Amount disbursed to Undergraduate₆ full-time₇ Pell grant recipients₈

\$1,188,545.04

Amount disbursed to Undergraduate₆ full-time₇ Non-Pell grant recipients₉

\$563,360.92

Amount disbursed to Undergraduate₆ part-time Pell grant recipients

\$388.255.72

Amount disbursed to₆ part-time Non-Pell grant recipients

\$354,611.66

Amount disbursed to Graduate full-time recipients

\$0.00

Amount disbursed to Graduate part-time recipients

\$0.00	
Total	amount disbursed to Students
\$2,49	4,773.34
WI stu coi If f	ERF (a)(1) Student Aid Portion Amount Disbursed nat was the amount of Emergency Financial Aid Grants applied to satisfy ident's outstanding account balance upon receiving affirmative written nsent from students to do so? unds were not used for this purpose, report \$0. Include only amounts that nefited students who directly received Emergency Financial Aid Grants.
Amo \$ 0.00	unt disbursed to Undergraduate ₆ full-time ₇ Pell grant recipients ₈
Amo \$ 0.00	unt disbursed to Undergraduate ₆ full-time ₇ Non-Pell grant recipients ₉
Amo \$ 0.00	unt disbursed to Undergraduate ₆ part-time Pell grant recipients
Amo \$ 0.00	unt disbursed to Undergraduate ₆ part-time Non-Pell grant recipients
Amo	unt disbursed to Graduate full-time recipients
\$ 0.00	
Amo	unt disbursed to Graduate part-time recipients
\$ 0.00	
Total	amount disbursed to Students
\$0.00	

HEERF (a)(1) Institutional Portion Amount Disbursed What was the amount disbursed directly to students as Emergency Financial Amount disbursed to Undergraduate₆ full-time₇ Pell grant recipients₈ \$ 0.00

Amount disbursed to Undergraduate₆ full-time₇ Non-Pell grant recipients₉ \$ 0.00

Amount disbursed to Undergraduate₆ part-time Pell grant recipients

\$0.00

Aid Grants?

Amount disbursed to Undergraduate₆ part-time Non-Pell grant recipients

\$0.00

Amount disbursed to Graduate full-time recipients

\$0.00

Amount disbursed to Graduate part-time recipients

\$0.00

Total amount disbursed to Students

\$0.00

HEERF (a)(1) Institutional Portion Amount Disbursed What was the amount of Emergency Financial Aid Grants applied to satisfy student's outstanding account balances? If funds were not used for this purpose, report \$0. Include only amounts that benefited students who directly received Emergency Financial Aid Grants.

Amount disbursed to Undergraduate₆ full-time₇ Pell grant recipients₈

\$0.00

Amount disbursed to Undergraduate₆ full-time₇ Non-Pell grant recipients₉

\$0.00

Amount disbursed to Undergraduate₆ part-time Pell grant recipients

\$0.00

Amount disbursed to Undergraduate₆ part-time Non-Pell grant recipients

\$0.00

Amount disbursed to Graduate full-time recipients

\$0.00

Amount disbursed to Graduate part-time recipients

\$0.00

Total amount disbursed to Students

\$0.00

⁶For students in both undergraduate and graduate categories, classify as a graduate student.

⁷For students who had multiple enrollment intensities, classify as full-time.

⁸Designate the student as a Pell grant recipient if the student was a Pell grant recipient at any time within the applicable reporting period.

⁹Includes non-FAFSA filers.

Emergency Grants - (a)(2), (a)(3), and (a)(4) Funds

^

8) What percentage of students received emergency grants and how much did students receive in emergency grants by fund type and student type? Note: Institutions must provide complete answers to each question.

a) Complete the following table:

When IPEDS definitions apply (categories labeled with "(IPEDS categories)" in the form), use the same category for each student that is used to report to IPEDS. For the second and third annual HEERF reports (reporting on calendar years 2021 and 2022 in early 2022 and early 2023 respectively), if a student is not reported to IPEDS, for example because they are not enrolled for credit in courses that could lead to an award, then report that student under "Students not categorized in IPEDS." In the fourth, and fifth annual HEERF reports "Students not categorized in IPEDS" will no longer be an option in the form and institutions

ESF - ESF Reporting - HEER - 039739222 - Year Two - Page 19 - Review

will need to track all of their students (regardless of if they would be included in IPEDS enrollment counts) **Emergency Financial Aid Grants Awarded to Students**: Report only disbursements related to and categorize them using the IPEDS classification methodology Emergency Financial Aid Grants including using those grants to satisfy outstanding accounts. Any disbursements unrelated to Emergency Financial Aid Grants should not be included in the reported expenditures

HEERF (a)(2) Amount Disbursed (HBCUs, TCCUs, MSIs, and SIP)

What was the amount disbursed directly to students as Emergency Financial Aid Grants?

If funds were not used for this purpose, report \$0.

Amount disbursed to Undergraduate₆ full-time₇ Pell grant recipients₈

\$57,319.57

Amount disbursed to Undergraduate₆ full-time₇ Non-Pell grant recipients₉

\$71,436.19

Amount disbursed to Undergraduate₆ part-time Pell grant recipients

\$11,516.81

Amount disbursed to Undergraduate₆ part-time Non-Pell grant recipients

\$49,369.60

Amount disbursed to Graduate full-time recipients

\$0.00

Amount disbursed to Graduate part-time recipients

\$0.00

Total amount disbursed to Students

\$189,642.17

HEERF (a)(2) Amount Disbursed (HBCUs, TCCUs, MSIs, and SIP) What was the amount of Emergency Financial Aid Grants applied to satisfy student's outstanding account balances? If funds were not used for this purpose, report \$0. Include only amounts that benefited students who directly received Emergency Financial Aid Grants. Amount disbursed to Undergraduate₆ full-time₇ Pell grant recipients₈

\$0.00

Amount disbursed to Undergraduate₆ full-time₇ Non-Pell grant recipients₉

\$0.00

Amount disbursed to Undergraduate₆ part-time Pell grant recipients

\$0.00

Amount disbursed to $\mathsf{Undergraduate}_6\,\mathsf{part}\text{-time}\,\mathsf{Non-Pell}\,\mathsf{grant}\,\mathsf{recipients}$

\$0.00

Amount disbursed to Graduate full-time recipients

\$0.00

Amount disbursed to Graduate part-time recipients

\$0.00

Total amount disbursed to Students

\$0.00

⁶For students in both undergraduate and graduate categories, classify as a graduate student.

⁷Students that are not considered undergraduate or graduate students, for example, non-credit students.

⁸For students who had multiple enrollment intensities, classify as full-time.

⁹Designate the student as a Pell grant recipient if the student was a Pell grant recipient at any time within the applicable reporting period.

Emergency Grants - Min/Max, Calculated Totals, and Averages

Emergency Grants - Title IV

^

 \mathbf{v}

- 8) What percentage of students received emergency grants and how much did students receive in emergency grants by fund type and student type? Note: Institutions must provide complete answers to each question.
- b) Among the students enrolled in your institution, how many were NOT Title IV eligible throughout their enrollment during the reporting period? Enrolled Students Not Eligible 5,151

Based on the Department's Final Regulations issued on May 14, 2021 (86 FR 26608, available at https://www.federalregister.gov/d/2021-10190), students are not required to be eligible for Title IV student financial aid in order to receive HEERF emergency financial aid grants. Title IV eligibility for this question is based on the number of students for whom the institution has received an Institutional Student Information Record (ISIR) plus the number of students who completed any alternative form developed by the institution. In reporting these data, students should be classified as Title IV eligible if they were determined to be Title IV eligible at any point during the reporting period.

- The percentage of students enrolled in your institution who were NOT Title IV eligible throughout their enrollment during the reporting period is Percentage of Enrolled Students Not Eligible 64.52%
- c) Among students who received emergency financial aid grants, how many were NOT Title IV eligible throughout their enrollment during the reporting period? Students Not Eligible Who Received Grants 325
 - i) The percentage of students who received emergency financial aid grants who were not Title IV eligible throughout their enrollment during the reporting period is

Percentage of Students Not Eligible Who Received Grants 17.52%

Emergency Grants - Race/Ethnicity

Y

Emergency Grants - Gender and Age

- 8) What percentage of students received emergency grants and how much did students receive in emergency grants by fund type and student type? Note: Institutions must provide complete answers to each question.
- e) What number of students were enrolled, what number received emergency grants, and how much grant aid did the students receive by IPEDS gender categories?

Men Enrolled student count (unduplicated) 2.881 Number of students who received at least one Emergency Financial Aid Grant (unduplicated) 698 What was the total amount of grants disbursed to students through all HEERF funds? \$989.611.43 Average HEERF Amount Awarded \$1,417.78 Women Enrolled student count (unduplicated) 4,397 Number of students who received at least one Emergency Financial Aid Grant (unduplicated) 1,196 What was the total amount of grants disbursed to students through all HEERF funds? \$1,732,538.51 Average HEERF Amount Awarded \$1,448.61 Students not categorized in IPEDS

Enrolled student count (unduplicated)

705

Number of students who received at least one Emergency Financial Aid Grant (unduplicated)

14

What was the total amount of grants disbursed to students through all HEERF funds?

\$22,135.97

Average HEERF Amount Awarded

\$1,581.14

f) What number of students were enrolled, what number received emergency grants and how much grant aid did the students receive by IPEDS age categories?

Institutions should follow IPEDS Fall enrollment guidelines (https://nces.ed.gov/ipeds/use-the-data/surveycomponents/8/fall-enrollment) for when to capture a student's age. For example, institutions operating on a traditional academic year calendar (semester, trimester, quarter, or 4-1-4) report Fall enrollment as of the institution's official fall reporting date or October 15. Institutions operating on a calendar that differs by program or that enrolls students on a continuous basis (referred to as program reporters) report Fall enrollment as students enrolled any time during the period August 1 and October 31.

Ages 25 and older

Enrolled student count (unduplicated)

3,264

Number of students who received at least one Emergency Financial Aid Grant (unduplicated)

803

What was the total amount of grants disbursed to students through all HEERF funds?

\$ 1,241,665.76

Average HEERF Amount Awarded

\$1,546.28

Ages 24 and younger

Enrolled student count (unduplicated)

4,668

Number of students who received at least one Emergency Financial Aid Grant (unduplicated)

1,076

What was the total amount of grants disbursed to students through all HEERF funds?

\$1,469,794.75

Average HEERF Amount Awarded

\$1,365.98

Age not available in administrative records (e.g., IPEDS, FAFSA, etc.)

Enrolled student count (unduplicated)

51

Number of students who received at least one Emergency Financial Aid Grant (unduplicated)

29

What was the total amount of grants disbursed to students through all HEERF funds?

\$57,737.06

Average	HEERF Amount Awa	arded	
\$1,990.93			
Institutio	onal Expenditur	es	
^{a)} Has HEI pur futu	tutional expenditure your institution des ERF program funds f pose or budget obje ure calendar years (f	signated for a specific ctive in for example,	
plai resi inst		ms,	
(a)(1)	Institutional Portio		
	r year 2022 3,500.00	Calendar \$ 1,330	year 2023 ,080.00
(a)(2)	HBCUs, TCCUs, M	SIs, SIP	
Calenda \$ 0.00	r year 2022	Calendar \$ 0.00	year 2023
(a)(3)	FIPSE and SAIHE		
Calenda \$ 0.00	r year 2022	Calendar \$ 0.00	year 2023
	wide the total amou iod on each of the fo		nded during the reporting
Pr	oviding additional E	mergency Financial Aid	Grants to students.
	-		

	ancial Aid Grants to cover costs such as debt forgive	-
Amount in (a)(1) institutional d \$0.00	Amount in (a)(2) dollars, if appli \$0.00	Amount in (a)(3) dollars, if appli \$0.00
Explanatory Notes		1.
Indirect cost recovery the grants.	r/facilities and administra	tive costs charged on
Amount in (a)(1) institutional d \$ 258,093.00	Amount in (a)(2) dollars, if appli \$ 0.00	Amount in (a)(3) dollars, if appli \$ 0.00
Explanatory Notes		11
•	roviding additional techr ops or tablets, or covering	•
Amount in (a)(1) institutional d \$75,420.00	Amount in (a)(2) dollars, if appli \$ 0.00	Amount in (a)(3) dollars, if appli \$ 0.00
Explanatory Notes		
	ng the costs of high-spee	
-	n to an online environmer	10.

decisions to limit housi housing costs to reduce off-campus housing for travel expenses for stu	s housing costs due to do ng to one student per ro e housing density; paying r students who need to b dents who need to leave or campus interruptions	om; subsidizing g for hotels or other e isolated; paying campus early due to
Amount in (a)(1) institutional d 0.00	Amount in (a)(2) dollars, if appli \$ 0.00	Amount in (a)(3) dollars, if app \$ 0.00
Explanatory Notes		,
provide pre-packaged	e to reduce density in ea meals, or to add hours to odate social distancing.	•
Amount in (a)(1) institutional d 0.00	Amount in (a)(2) dollars, if appli \$ 0.00	Amount in (a)(3) dollars, if app \$ 0.00
Explanatory Notes		
	ting additional class sect se for hiring more instructions.	
Amount in (a)(1) institutional d 0.00	Amount in (a)(2) dollars, if appli \$ 0.00	Amount in (a)(3) dollars, if app \$ 0.00
Explanatory Notes		,

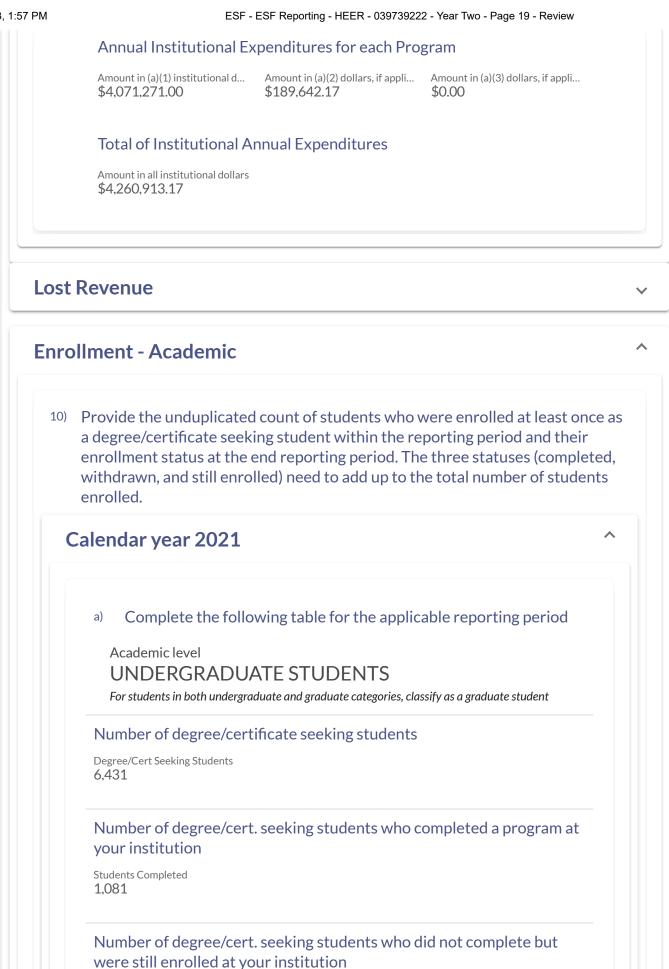
distancing, etc.

Amount in (a)(1) institutional d...Amount in (a)(2) dollars, if appli...Amount in (a)(3) dollars, if appli...\$ 407,315.00\$ 0.00\$ 0.00

	aring equipment or supp ovide time for disinfection	
Amount in (a)(1) institutional d \$ 120,183.00	Amount in (a)(2) dollars, if appli \$ 0.00	Amount in (a)(3) dollars, if appli \$ 0.00
Explanatory Notes		li
• ,	d staff training in online in ff who are providing train lities.	
Amount in (a)(1) institutional d \$ 362,074.00	Amount in (a)(2) dollars, if appli \$ 0.00	Amount in (a)(3) dollars, if appli \$ 0.00
Explanatory Notes		1,
enable distance learni	renting additional equip ng, or upgrading campus rks to parking lots or pub	wi-fi access or
Amount in (a)(1) institutional d \$ 703,372.00	Amount in (a)(2) dollars, if appli \$ 0.00	Amount in (a)(3) dollars, if appli \$ 0.00

ESF - ESF Reporting - HEER - 039739222 - Year Two - Page 19 - Review **Explanatory Notes** Conducting direct outreach to financial aid applicants about the opportunity to receive a financial aid adjustment due to the recent unemployment of a family member or independent student, or other circumstances, described in section 479A of the Higher Education Act of 1965. Amount in (a)(1) institutional d... Amount in (a)(2) dollars, if appli... Amount in (a)(3) dollars, if appli... \$0.00 \$0.00 \$0.00 **Explanatory Notes** Replacing lost revenue from all sources. Please see the Department's HEERF Lost Revenue FAQs (March 19, 2021) for more information regarding what may be appropriately included in an estimate of lost revenue. Amount in (a)(1) institutional d... Amount in (a)(2) dollars, if appli... Amount in (a)(3) dollars, if appli... \$2,144,814.00 \$0.00 \$0.00 **Explanatory Notes** Other Uses of (a)(1) Institutional Portion funds. Amount in (a)(1) institutional d... \$0.00 **Explanatory Notes** Other uses of (a)(2) or (a)(3) funds, if applicable. Amount in (a)(2) dollars, if appli... Amount in (a)(3) dollars, if appli... \$0.00 \$0.00

Explanatory Notes



Students Did Not Complete 3,413

Number of degree/cert. seeking students who did not complete and withdrew from your institution

Students Withdrew 1,937

Academic level GRADUATE STUDENTS

For students in both undergraduate and graduate categories, classify as a graduate student

Number of degree/certificate seeking students

Degree/Cert Seeking Students 0

Number of degree/cert. seeking students who completed a program at your institution

Students Completed 0

Number of degree/cert. seeking students who did not complete but were still enrolled at your institution

Students Did Not Complete

Number of degree/cert. seeking students who did not complete and withdrew from your institution

Students Withdrew 0

Pell grant status (undergraduates only) PELL GRANT RECIPIENTS

Designate the student as a Pell grant recipient if the student was a Pell grant recipient at any time within the applicable reporting period

Number of degree/certificate seeking students

Degree/Cert Seeking Students 1,432

Number of degree/cert. seeking students who completed a program at your institution

Students Completed 321

Number of degree/cert. seeking students who did not complete but were still enrolled at your institution

Students Did Not Complete 773

Number of degree/cert. seeking students who did not complete and withdrew from your institution

Students Withdrew 338

Pell grant status (undergraduates only) NON-PELL GRANT RECIPIENTS

Designate the student as a Pell grant recipient if the student was a Pell grant recipient at any time within the applicable reporting period

Number of degree/certificate seeking students

Degree/Cert Seeking Students 4,999

Number of degree/cert. seeking students who completed a program at your institution

Students Completed 760

Number of degree/cert. seeking students who did not complete but were still enrolled at your institution

Students Did Not Complete 2,640

Number of degree/cert. seeking students who did not complete and withdrew from your institution

Students Withdrew 1,599

Enrollment intensity
PART-TIME
For students who had multiple enrollment intensities, classify as full-time

Number of degree/certificate seeking students

Degree/Cert Seeking Students
3,036 Number of degree/certificate seeking students who completed a
program at your institution

 $\begin{array}{c} \text{Students Completed} \\ 400 \end{array}$

Number of degree/certificate seeking students who did not complete but were still enrolled at your institution (i.e., last enrollment record at the end of the reporting period is not a withdraw record)

Students Did Not Complete 1,387

Number of degree/certificate seeking students who did not complete and withdrew from your institution (i.e., no completion record and the last enrollment record at the end of the reporting period is a withdraw record)

Students Withdrew 1,249

Enrollment intensity FULL-TIME For students who had multiple enrollment intensities, classify as full-time

Number of degree/certificate seeking students

Degree/Cert Seeking Students 3,395

Number of degree/certificate seeking students who completed a program at your institution

Students Completed 681

Number of degree/certificate seeking students who did not complete but were still enrolled at your institution (i.e., last enrollment record at the end of the reporting period is not a withdraw record)

Students Did Not Complete 2,026

Number of degree/certificate seeking students who did not complete and withdrew from your institution (i.e., no completion record and the last enrollment record at the end of the reporting period is a withdraw record)

Calendar year 2020

~

b) Complete the following table

This table provides a historical comparison point for the current reporting period and since it is historical information it does not have to be updated on an annual basis. Institutions should submit responses in the early 2022 data collection process. However, if institutions need more time, they can submit responses in the early 2023 data collection process

Academic level UNDERGRADUATE STUDENTS

For students in both undergraduate and graduate categories, classify as a graduate student

Number of degree/certificate seeking students

Degree/Cert Seeking Students 6,995

Number of degree/cert. seeking students who completed a program at your institution

Students Completed 1,114

Number of degree/cert. seeking students who did not complete but were still enrolled at your institution

 $\begin{array}{c} \text{Students Did Not Complete} \\ \textbf{3,653} \end{array}$

Number of degree/cert. seeking students who did not complete and withdrew from your institution

Students Withdrew 2,228

Academic level GRADUATE STUDENTS

For students in both undergraduate and graduate categories, classify as a graduate student

Number of degree/certificate seeking students

Degree/Cert Seeking Students

Number of degree/cert. seeking students who completed a program at your institution

Students Completed 0

Number of degree/cert. seeking students who did not complete but were still enrolled at your institution

 $\begin{array}{c} \text{Students Did Not Complete} \\ 0 \end{array}$

Number of degree/cert. seeking students who did not complete and withdrew from your institution

Students Withdrew $\mathbf{0}$

Pell grant status (undergraduates only) PELL GRANT RECIPIENTS

Designate the student as a Pell grant recipient if the student was a Pell grant recipient at any time within the applicable reporting period

Number of degree/certificate seeking students

Degree/Cert Seeking Students 1,694

Number of degree/cert. seeking students who completed a program at your institution

Students Completed 330

Number of degree/cert. seeking students who did not complete but were still enrolled at your institution

Students Did Not Complete 907

Number of degree/cert. seeking students who did not complete and withdrew from your institution

Students Withdrew 457

Pell grant status (undergraduates only) NON-PELL GRANT RECIPIENTS

Designate the student as a Pell grant recipient if the student was a Pell grant recipient at any time within the applicable reporting period

Number of degree/certificate seeking students

Degree/Cert Seeking Students 5,301

Number of degree/cert. seeking students who completed a program at your institution

Students Completed 784

Number of degree/cert. seeking students who did not complete but were still enrolled at your institution

Students Did Not Complete 2,746

Number of degree/cert. seeking students who did not complete and withdrew from your institution

Students Withdrew 1,771

Enrollment intensity **PART-TIME**

For students who had multiple enrollment intensities, classify as full-time

Number of degree/certificate seeking students

Degree/Cert Seeking Students 3,043

Number of degree/certificate seeking students who completed a program at your institution

Students Completed 395

Number of degree/certificate seeking students who did not complete but were still enrolled at your institution (i.e., last enrollment record at the end of the reporting period is not a withdraw record)

Students Did Not Complete 1,316

Number of degree/certificate seeking students who did not complete and withdrew from your institution (i.e., no completion record and the last enrollment record at the end of the reporting period is a withdraw record)

Students Withdrew 1,332

Enrollment intensity FULL-TIME

For students who had multiple enrollment intensities, classify as full-time

Number of degree/certificate seeking students

Degree/Cert Seeking Students 3,952

Number of degree/certificate seeking students who completed a program at your institution

Students Completed 719

Number of degree/certificate seeking students who did not complete but were still enrolled at your institution (i.e., last enrollment record at the end of the reporting period is not a withdraw record)

Students Did Not Complete 2,337

Number of degree/certificate seeking students who did not complete and withdrew from your institution (i.e., no completion record and the last enrollment record at the end of the reporting period is a withdraw record)

Students Withdrew 896

Calendar year 2019

~

c) Complete the following table

This table provides a historical comparison point for the current reporting period and since it is historical information it does not have to be updated on an annual basis. Institutions should

ESF - ESF Reporting - HEER - 039739222 - Year Two - Page 19 - Review

submit responses in the early 2022 data collection process. However, if institutions need more time, they can submit responses in the early 2023 data collection process

Academic level

UNDERGRADUATE STUDENTS

For students in both undergraduate and graduate categories, classify as a graduate student

Number of degree/certificate seeking students

Degree/Cert Seeking Students 7,313

Number of degree/cert. seeking students who completed a program at your institution

Students Completed 1,115

Number of degree/cert. seeking students who did not complete but were still enrolled at your institution

Students Did Not Complete 4,102

Number of degree/cert. seeking students who did not complete and withdrew from your institution

Students Withdrew 2,096

Academic level GRADUATE STUDENTS

For students in both undergraduate and graduate categories, classify as a graduate student

Number of degree/certificate seeking students

Degree/Cert Seeking Students 0

Number of degree/cert. seeking students who completed a program at your institution

Students Completed 0

Number of degree/cert. seeking students who did not complete but were still enrolled at your institution

Students Did Not Complete

Number of degree/cert. seeking students who did not complete and withdrew from your institution

Students Withdrew 0

Pell grant status (undergraduates only) PELL GRANT RECIPIENTS

Designate the student as a Pell grant recipient if the student was a Pell grant recipient at any time within the applicable reporting period

Number of degree/certificate seeking students

Degree/Cert Seeking Students 1,823

Number of degree/cert. seeking students who completed a program at your institution

Students Completed 318

Number of degree/cert. seeking students who did not complete but were still enrolled at your institution

Students Did Not Complete 1,083

Number of degree/cert. seeking students who did not complete and withdrew from your institution

Students Withdrew 422

Pell grant status (undergraduates only) NON-PELL GRANT RECIPIENTS

Designate the student as a Pell grant recipient if the student was a Pell grant recipient at any time within the applicable reporting period

Number of degree/certificate seeking students

Degree/Cert Seeking Students 5,490

Number of degree/cert. seeking students who completed a program at your institution

Students Completed

Number of degree/cert. seeking students who did not complete but were still enrolled at your institution

Students Did Not Complete 3,019

Number of degree/cert. seeking students who did not complete and withdrew from your institution

Students Withdrew 1,674

Enrollment intensity **PART-TIME** For students who had multiple enrollment intensities, classify as full-time

Number of degree/certificate seeking students

Degree/Cert Seeking Students 3,151

Number of degree/certificate seeking students who completed a program at your institution

Students Completed 354

Number of degree/certificate seeking students who did not complete but were still enrolled at your institution (i.e., last enrollment record at the end of the reporting period is not a withdraw record)

Students Did Not Complete 1,471

Number of degree/certificate seeking students who did not complete and withdrew from your institution (i.e., no completion record and the last enrollment record at the end of the reporting period is a withdraw record)

Students Withdrew 1,326

Enrollment intensity **FULL-TIME** For students who had multiple enrollment intensities, classify as full-time

Number of degree/certificate seeking students

	ESF - ESF Reporting - HEER - 039739222 - Year Two - Page 19 - Review
	Degree/Cert Seeking Students 4,162
	Number of degree/certificate seeking students who completed a program at your institution
	Students Completed 761
	Number of degree/certificate seeking students who did not complete but were still enrolled at your institution (i.e., last enrollment record at the end of the reporting period is not a withdraw record) Students Did Not Complete 2,631
	Number of degree/certificate seeking students who did not complete and withdrew from your institution (i.e., no completion record and the last enrollment record at the end of the reporting period is a withdraw record) Students Withdrew 770
Enr	ollment - Race

11) Provide the number of full-time equivalent (FTE) positions as of the listed reporting dates by IPEDS categories. (The number of FTE positions includes all staff regardless of whether the position is funded by Federal, State, local, or other funds-including instructional and non-instructional staff and contractors—and equals the sum of the number of full-time positions plus the full-time equivalent of the number of part-time positions).

Instructional Staff

An occupational category that is comprised of staff who are either: 1) Primarily Instruction or 2) Instruction combined with research and/or public service. The intent of the Instructional Staff category is to include all individuals whose primary occupation includes instruction at the institution.

ESF - ESF Reporting - HEER - 039739222 - Year Two - Page 19 - Review

	Full-time equivalent (FTE) positions as of November 1, 2018	b)	Full-time equivalent (FTE) positions as of November 1, 2019	c)	Full-time equivalent (FTE) positions as of November 1, 2020
	150		148		142
d)	Full-time equivalent (FTE) positions as of November 1, 2021				
	145				
Non	-Instructional Staff				
NOT					
a)	Full-time equivalent (FTE) positions as of November 1, 2018	b)	Full-time equivalent (FTE) positions as of November 1, 2019	c)	Full-time equivalent (FTE) positions as of November 1, 2020
	equivalent (FTE) positions as of November 1,	b)	equivalent (FTE) positions as of November 1,	c)	equivalent (FTE) positions as of November 1,
	equivalent (FTE) positions as of November 1, 2018 197		equivalent (FTE) positions as of November 1, 2019		equivalent (FTE) positions as of November 1, 2020 208

Accreditor Approval

~

3/24/23, 1:57 PM	ESF - ESF Reporting - HEER - 039739222 - Year Two - Page 19 - Review					
12)	Did your institution receive approval from your primary accreditor to offer distance education after the start of the national emergency?					
a)	Did your institution receive temporary approval from your primary accreditor to offer distance education?					
b)	Did your institution receive permanent approval from your primary accreditor to offer distance education?					
c)	Provide the name of your institution's primary accreditor that provided temporary and/or permanent approval Northwest Commission on Colleges and Universities					
d)	Are you accredited by an agency that does not have distance education within its scope of recognition and therefore relied on COVID-19 flexibilities to offer distance education?					
		_				

Website Policies | API Documentation | Glossary | About the Data | Grantee Help | Data Download ED.gov